


FrameOne bench



Inspiring Choice

Research demonstrates that engaged employees contribute to an organization's bottom line, and the most engaged employees have choice and control over where and how they work. Flexible and adaptable, FrameOne™ supports a wide range of work styles, adding versatility to any office environment. Simple to relocate and reconfigure, FrameOne efficiently meets the varied and fast-changing requirements of today's workers and workplaces.

Different Workstyles, Different Needs

Traditional, one-size-fits-all benching compromises workers' effectiveness, forcing them to adapt to the furniture instead of the furniture adapting to them and their needs. FrameOne was designed to seamlessly adapt to diverse individuals, teams and groups, supporting the varying levels of mobility and collaboration found in organizations today.




Residents

MOBILITY COLLABORATION

FrameOne is easily customized for focused, individual work, providing privacy, storage and full technology support in a small footprint.











Nomads

MOBILITY COLLABORATION


Nomads are highly mobile, often looking for a convenient place to work between on-site meetings and off-site destinations. With storage for bags and other personal items, plus easy power and data access, FrameOne helps them get comfortable and productive quickly.



Project Teams

MOBILITY COLLABORATION

Project teams require spaces that support intense collaboration for extended periods of time. FrameOne brings teams together to collaborate, while Answer with media:scape combines space definition with technology to provide a seamless collaborative experience in both owned and shared settings.





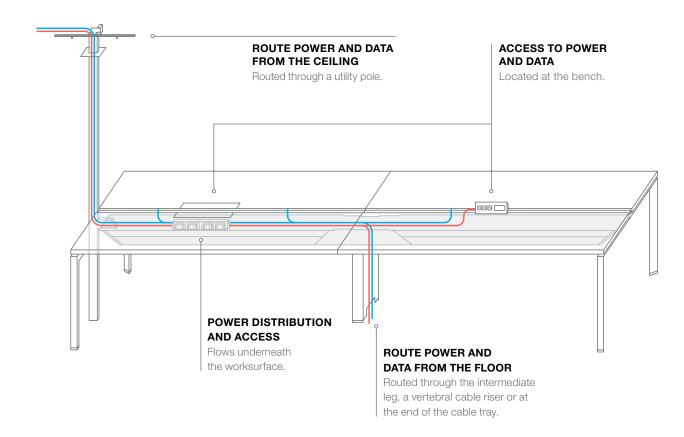
Functional Groups

MOBILITY COLLABORATION

Individuals on the same team collaborate often, yet also need their own spaces and storage. FrameOne helps workers stay organized, while also creating a community setting where information can be shared, questions answered and problems resolved quickly. FrameOne with media:scape takes collaboration to a new level, enabling members of a group to seamlessly share digital content with one another.

Simple Technology Support

FrameOne supports workers' fixed and mobile technologies with efficient power and cable management. Easy access above the worksurface links to distributed power underneath the length of the worksurface.



THREE OPTIONS FOR USER ACCESS TO POWER AND DATA



POWER AND DATA ACCESS DOOR In the center of the worksurface helps manage cords.



RAIL-MOUNTED POWER STRIP For quick and easy access.



WORKSURFACE CUTOUT Provides convenient access to power and data.

STATEMENT OF LINE

BASES AND **EXTENSIONS**

Dual- and single-sided 48". 60"D 66", 72", 78", 84", 96"W







VALUE PACKAGE BENCHES 96", 120", 144", 180", 216"W



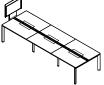


Single-Sided Dual-Sided Continuous Top

BENCHES WITH MEDIA:SCAPE

48", 60"D 120", 144", 180", 192", 216"W 1 or 2 shrouds and wall-mounted option







4-Pack

6-Pack

RETURNS

18", 24", 30", 36"D, 36", 48", 60"W





END COUNTERS



CENTERED SCREENS

Fabric and frosted glass screens 12". 191/2"H. 48". 60". 66". 72". 78". 84"W 24"H, 48", 60", 66", 72"W (fabric only)



BOUNDARY SCREENS

Spanning, Split, Single-Sided 281/2", 401/2", 48" Overall height 0" or 18" Overhang of the bench Note: Parametric sizes available













C:SCAPE MID STORAGE

Tall and slim, personal and shared: 17"D, 30", 36", 42", 48", 60", 66", 72", 78"W Slim, shared: 24"D, 60", 66", 72", 78"W Storage supports column, high ped or parallel application kit





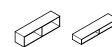






ELECTIVE ELEMENTS STORAGE

15"D, 48", 60"W Single-high cabinets, above 15"D, 30", 36", 42", 48", 60", 66", 72", 78"W 15"D, 30", 36", 42", 48", 60", 66", 72", 78"W



UNIVERSAL LAMINATE STORAGE

15" D, 36", 42", 48", 54", 60", 66", 72" W 15" D, 36", 42", 48", 54", 60", 66", 72" W



SUSTAINABILITY

At its heart, sustainability at Steelcase is about people. It's about creating and supporting the economic, environmental and social conditions that allow people and communities to reach their full potential.

Research and insights direct our path. It's not only about creating goods, it's about creating good. It's not only about creating value, it's about living our values. It's not just about reducing our footprint, it's about expanding our reach. It's about creating lasting and meaningful change to enable the long-term wellbeing of current and future generations.

Innovative products and solutions result. In the development of our products, we work to consider each stage of the life cycle: from materials extraction, production, transport, use and reuse, until the end of its life. We demonstrate performance through third-party verified certifications and voluntary product declarations.

Steelcase's sustainability promises, actions, and results are communicated in an annual Corporate Sustainability Report.

Steelcase[®]



f facebook.com/Steelcase



y twitter.com/Steelcase



youtube.com/SteelcaseTV