

WENDELBO

MAHO

DESIGN BY

365° NORTH



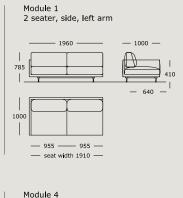
TECHNICAL SPECIFICATIONS

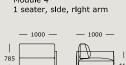
Maho is available in 2 seat heights (41 cm & 44 cm). 41 cm is standard.

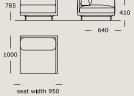


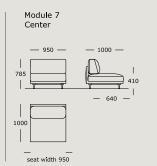
STRUCTURE INTERIOR Frame made of solid wood and MDF with nozag spring system. STRUCTURE PADDING High resilient variable density polyurethane foam. SEAT CUSHION High resilient polyurethane seat cushion with a wrap of down/feather & ball fibres in a downproof cambric divided into channels. The middle tray made of plywood with walnut veneer on top and movable decorative marble. BACK Back cushion 100% down/feathers. COVER Loose. LEGS Black powder coated steel legs. MAINTENANCE We recommend shaking and plumping-up the cushions regularly to maintain the shape. This should be done after removing the cushions from the structure for improved air circulation. For maintenance of fabric and leather, please contact your retailer.

MAHO

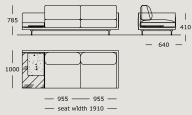




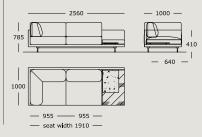




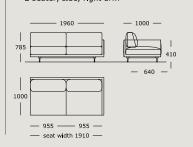
Module 10 2 seater, right arm, left tray-marble top

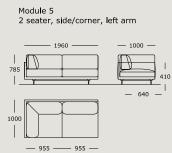


Module 13 2 seater, side/corner, left arm, tray/top

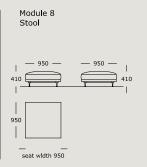


Module 2 2 seater, side, right arm

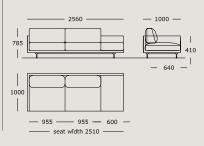




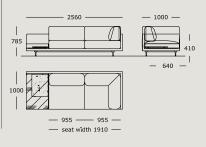
— seat width 1910 —



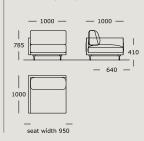




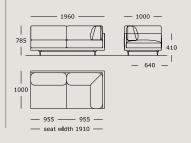
Module 14 2 seater, side/corner, right arm, tray/top



Module 3 1 seater, side, left arm

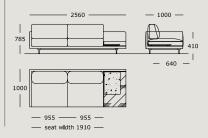


Module 6 2 seater, side/corner, right arm



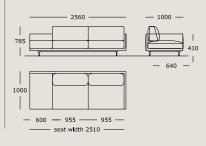
Module 9

2 seater, left arm, right tray-marble top

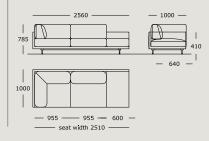


Module 12

2.5 seater, right arm, side seat cushion



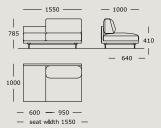
Module 15 2.5 seater, side/corner, left arm



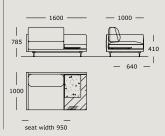
MAHO

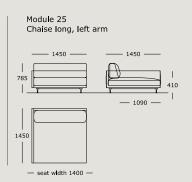
Module 16 2.5 seater, side/corner, right arm $\begin{array}{c} & & & \\ & & & & \\ & & & \\ & & & \\ & & & \\ & & & \\ & & & & \\ & & & & \\ & & & & \\ & & & & \\ & & & & \\ & & & & \\ & & & & \\ & & & & \\ & & & & \\ & & & & \\ & & & & \\ & & & & \\ & & & & \\ & & & & \\ & & & & \\ & & & & \\ & & & &$



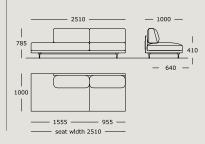


Module 22 1 seater, wooden tray/marble top, left arm

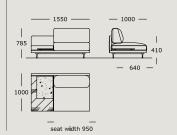


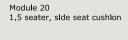


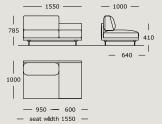
Module 28 One sided long, open left end

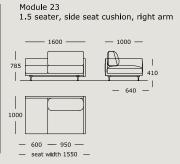


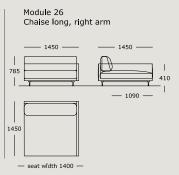
Module 17 1 seater, wooden tray/marble top



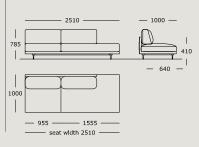




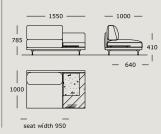




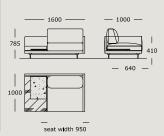
Module 29 One sided long, open right end



Module 18 1 seater, wooden tray/marble top

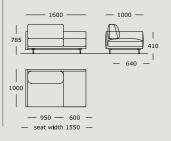


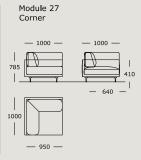
Module 21 1 seater, wooden tray/marble top, right arm



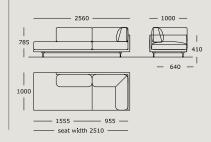
Module 24

1.5 seater, side seat cushion, left arm

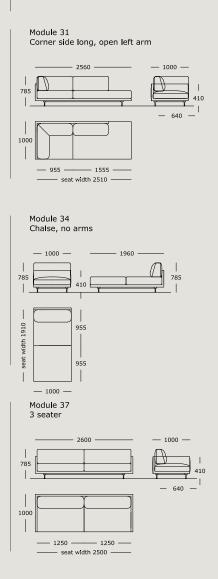


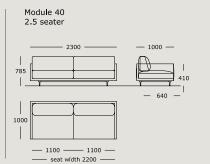


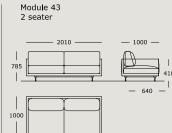
Module 30 Corner side long, open right arm



MAHO



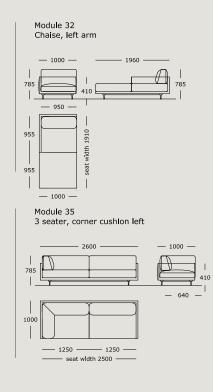




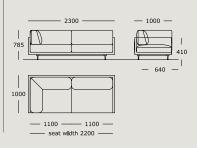
410



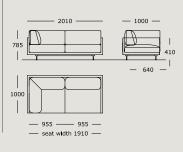
---- 955 ----- 955 -------- seat width 1910 ----



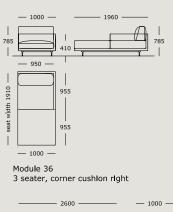
Module 38 2.5 seater, corner cushion left

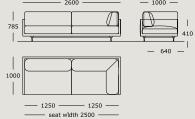


Module 41 2 seater, corner cushion left



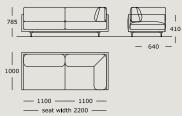
Module 33 Chaise, right arm





Module 39 2.5 seater, corner cushion right





Module 42

2 seater, corner cushion right

