planner studio tables 36" x 72" butcher block

MODEL #: 25212BUTCHER - 25217BUTCHER

PLANNER STUDIO, 36" X 72" BUTCHER BLOCK

DIMENSIONS + FREIGHT							
Model	Description		D"	w"	H"	F.C.	WТ
36" x 72" Butcher Block Models							
25212BU	TCHER/	29 ½″h w/ casters	36	72	29 ½	70	174
25213BU	TCHER/	29 ½″h w/ glides	36	72	29 1⁄2	70	174
25214BU	TCHER/	36 ½"h w/ casters	36	72	36 ½	70	177
25215BU	TCHER/	36 ½″h w/ glides	36	72	36 ½	70	177
25216BU	TCHER/	40 ½"h w/ casters	36	72	40 ½	70	181
25217BU	TCHER/	40 ½″h w/ glides	36	72	40 ½	70	181

OVERVIEW

Planner Studio is ideal for all kinds of classroom activities. The heavy duty construction contributes to a sturdy work surface that can hold 400 pounds. The Planner Studio table is shipped ready to assemble.

The WORK SURFACE consists of a 1 3/4" thick birchwood butcher block table top. Blocks are randomly placed, 6" length or greater, finger jointed birchwood. The corners are finished with a 1/8" radius.

The FRAME consists of two fully welded leg segments and a center support channel. The legs attach to the the top with $\#10 \times 5/8"$ wood screws through a 14-gauge steel mounting plate. The mounting plate is welded to (2) 60mm x 60mm 14-gauge steel square tube legs which are welded to a 1" x 2" 14-gauge steel tube cross bar. The center support channel is 2" x 3" 14-gauge steel, with 14-gauge steel end plates for maximum stability. The center support channel is connected to the legs by (4) connector bolts. 4" casters are standard.

BUTCHER BLOCK DETAILS



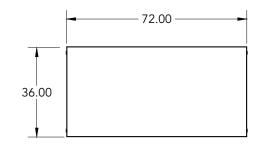
FRAME COLOR OPTIONS

BUTCHER



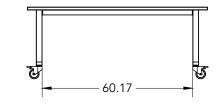


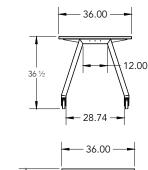
Butcher Block image shown above in BUTCHER top with Cerulean legs at 29 ½"h.

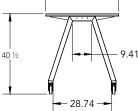




36.00







Smith System®